CCS concepts and XML Code

Please **add** the **CCS Concepts** to the first page of final paper below the abstract (please refer to the ACM template), and directly attach the **XML Code** in the email to me. They are very important because they are related to the publication of your paper.

Please carefully proofread the format of your final paper based on above two needed information. Please note that both doc. (must) and pdf. version of the paper are needed to return to the csai@young.ac.cn.

In addition, about one week prior to the conference, an email from **rightsreview@acm.org** will be contacting you to complete the **Copyright**, please make sure that you and your authors set email SPAM settings to **allow emails** from **rightsreview@acm.org**.

1. How to produce CCS Concepts and XML Code?

- For CCS Concepts and XML Code, you may visit the following link and choose the more suitable classification of your paper and then assign your paper CCS concepts (Please note: CCS Concepts means the theme of your paper). After that, you may click view CCS TeX Code and choose show the XML only; you will get the XML Code. (Don't worry, please refer to the following pictures of instructions.)
- Link: http://dl.acm.org/ccs/ccs.cfm?id=0&lid=0&CFID=689867085&CFTOKEN=32340563
- The final result, please see the following as an **example:**


CCS Concepts: Information systems → Information systems applications → Mobile information processing systems

2. Pictures of instructions.


1) Click to choose the more suitable classification of your paper.

The ACM Com	puting Classification Syste	em (CCS) <u>Switch to</u>	o Flat View Generate CCS Code
General and reference	Hardware	Computer systems organization	Networks
Software and its engineering	Theory of computation	Mathematics of computing	Information systems
Security and privacy	Human-centered computing	Computing methodologies	Applied computing
Social and professional topics	What is the CCS?		

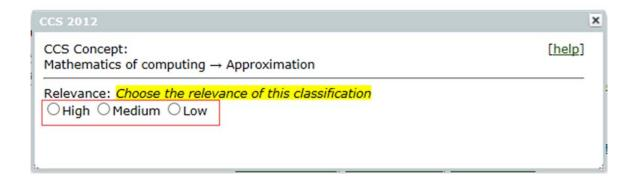
2) Get your CCS Concepts.



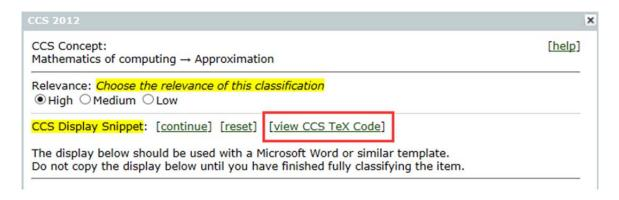
3) Click the "Assign This CCS Concept".



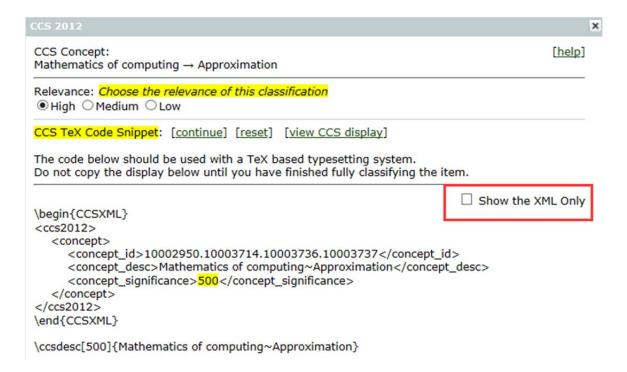
4) Choose the relevance of this classification



5) Click the "view CCS TeX Code".



6) Choose the "show the XML only".



7) Get the XML Code.

